What is the LMS?

The Learning Management System (LMS) is a virtual hub for training and professional development. The ELC's Broward Educator's Learning Academy (BELA) uses its LMS for training registrations, attendance and more.

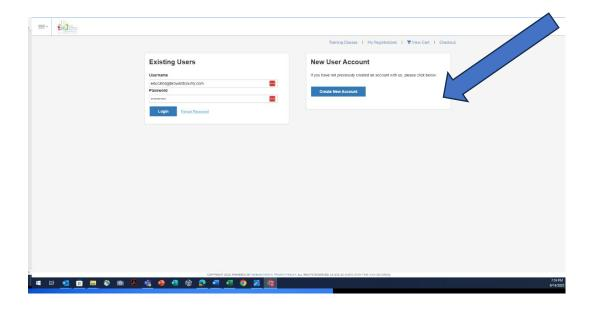
How do I access the LMS?

<u>Click Here</u> to access the LMS. Log in and click on "My Registrations" to see any past or upcoming training.

Do I need an account to register for a training?

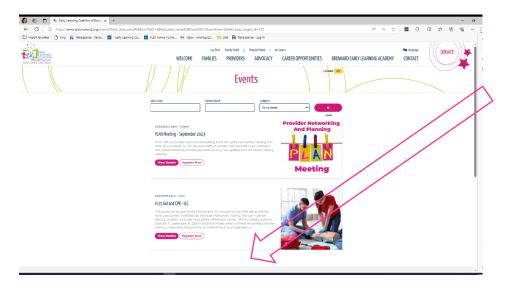
Yes, you must have an account. To create an account, <u>Click Here.</u>

Select "Create a New Account" and enter all the required information and click on the "Continue" button. *Remember your user name and password.*

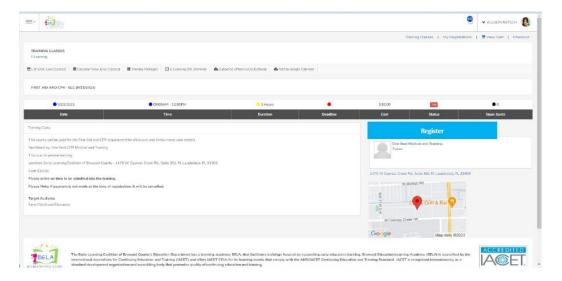


How do I register for training using the LMS?

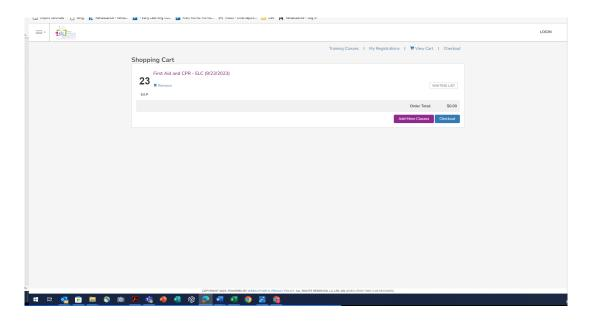
Step 1: Visit the ELC training calendar page, choose from the various events and click the "Register Now" button.



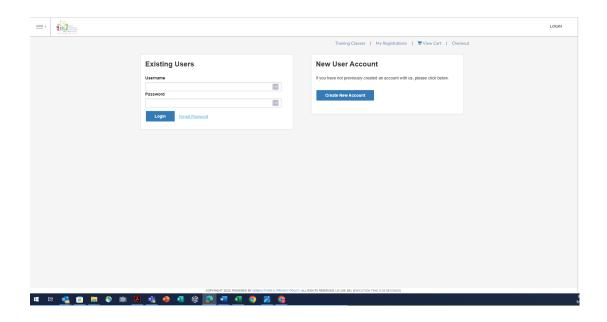
Step 2: Click the blue "Register" button on the training description.



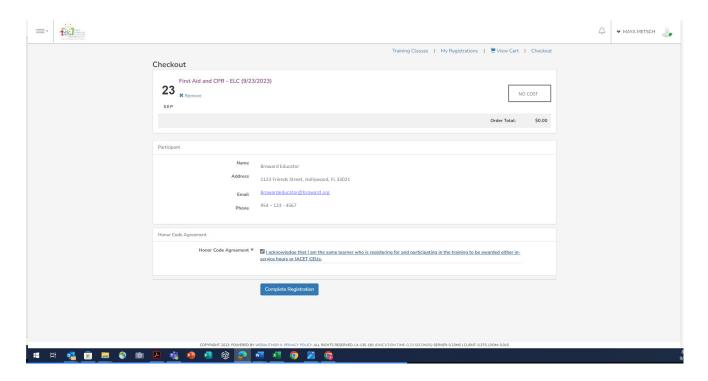
Step 3: Click "Checkout"



Step 4: Log in, Remember your username and password.



Step 5 - Complete the honor code agreement and click on the "Complete Registration" button.



You are registered.

If I have questions or need assistance with the LMS, who do I contact?

If you have questions, contact elcbtraining@elcbroward.org